

ALUMINIUM & UPVC WINDOWS · DOORS · ROOF LANTERNS



Welcome

Welcome to the most stylish, advanced and high-performing uPVC and Aluminium window and door range currently available in the UK market.

When it comes to selecting the best products to enhance and protect your home, you want to be sure you're making the right choice. Beautiful, stylish, expertly made, our collection made up of uPVC Flush, Sculptured and Chamfered Sash windows and doors, Composite doors, elegant Aluminium windows and doors and the stunning Residence Collection strike the perfect balance between energy efficiency, security and design.

Our Windows, Doors and Conservatories are designed to offer superior aesthetics, operate smoothly, and are also built to last.

When it comes to installation, we've got you covered! Our installers have been rigorously trained, assessed and vetted to give you complete peace of mind, and ensure your project is completed to the very highest standards.

We hope this brochure gives you plenty of inspiration for your next home improvement project - and if you'd like any more information, please don't hesitate to give your Installer a call.



Contents

4-5
6-7
8-9
10-11
12-13
14-17
18-19
20
21
22-23

Our windows and doors are made in state-of-the-art modern factories so you can be sure of the quality of the workmanship and the product you fit in your home.



24-25
26-27
28-29
30-31
32-35
36-37
38-39
40-41
42-43



We only fit high quality locking mechanisms and most of our doors are fitted with Kubu locks enabling you to fit an insert allowing you to check that your door is locked on the Kubu app.

See page 20 for details.



Window Styles | Leaded and Georgian

The design of your windows and doors have a big impact on the overall appearance of your home. Whatever the age of your property, the original windows and doors were designed to harmonise with it. So it's important to consider what will look right for the building when you replace them. The right design and look can preserve or enhance the value of your home.



Square Leaded

Single Georgian Bars

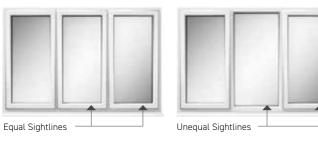
Georgian Bars in Fanlight



*This image is for illustration purposes only. For further details on Georgian or Ástragal Bar options please ask your Installer.

Window Styles | Sightlines

Good window design extends to the symmetry of window sightlines. Equal sightlines add balance and harmony - creating the perfect stylish finish.



Window Layouts

Whether you are looking to replicate the layout of your existing windows or want to change them to give your home a different look and feel, we offer a range wide range of styles.



WINDOW STYLES to suit every type of home







- Georgian Bar 1 Bars placed between the glass in the sealed unit add character to your window.
- 2 Tilt and Turn

Tilts inwards for air ventilation or fully open like a door for easy cleaning.

3 Bow Bay Featuring Georgian Bars

4 Square Box Bay

Square Box Bay featuring seamless Graf weld for smooth finish on bay cill.

5 Astragal Bar

Bars positioned on the glass replicating the look of individual panes for a timber look effect.

A+ THERMAL RATING

Compared with aluminium or wood, uPVC windows are low maintenance, have better insulation values and are able to reduce energy and heating costs.

REDUCED HEAT LOSS

Warm edge spacers improve thermal efficiency at the glass's edge. 80% of a double glazed window's energy loss occurs here.

IMPROVED **DRAINAGE PATH**

Designed to allow water to run off the window into the frame and then drain out from the frame, reducing moisture in the home.

MULTI-CHAMBER OUTER FRAME

Our windows feature a multi-chamber outer frame design, meticulously crafted to enhance strength, thermal insulation and acoustic performance.

YEAR GUARANTEE





Chamfered Sash

WINDOW FEATURES

WINDOWS MADE **FROM WINDOWS**

On average, 23% of the uPVC in our windows is recycled material. Brand new white pellets are formed from recycled content to create new pristine windows supporting the closed loop recycling system.

HIGH SPECIFICATION WEATHER SEALS

Constructed to absorb noise pollution. Impervious to rot, mould, mildew, UV radiation and ozone infiltration for longer lifespan of the window.

PREMIUM FINISH

Renowned for quality, the surface finish requires little or no maintenance ensuring a long-lasting pristine appearance.



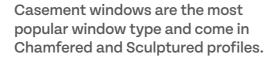
Sculptured Sash



Flush Sash

Casement Windows





Casement windows offer a multitude of style and colour options. Technical features such as 7 thermal chambers, energy efficient glass designed to minimise heat loss, and robust weather seals, all help to reduce the energy required to heat your home as well as minimising noise pollution.




Our Chamfered and Sculptured uPVC windows feature outward opening sashes which stand proud of the face of the window frame and are the most popular style found in houses today.



Our Sculptured and Chamfered windows and doors combine the elegance and style of traditional timber with all the benefits of uPVC.


This range is ideal for those who wish to add or improve the period features of their homes. Its unique, unrivalled aesthetic appeal makes this range the most attractive suite of windows and doors on the market today.

French Doors and Entrance Doors are available in the same colours to match your windows. Choose door frame profiles in the same style too, for a seamless finish.



- Exquisite Georgian bar option
- Optional sash horn available
- Tilt and Turn options
- ✓ Night vent facility
- High security handles and locks for total peace of mind
- ✓ Sealed unit for increased energy efficiency
- ✓ Double or triple glazing available
- Secured by Design accredited for your security
- ✓ PAS24 Compliant
- Available in a wide range of hand-picked woodgrain finishes
- French Doors and Entrance Doors to match your colour choice





Most of the windows you see when you look around are designed with either the popular sculptured or chamfered frames.



these windows offer a smooth, flush fitting appearance when closed, with no lip between the

outer frame and the sash. The result is a modern, streamlined look when finished in Grey that's growing in popularity, especially in more modern home designs. For a more traditional timber look choose a woodgrain finish to perfectly complement the aesthetics of your property.

THE FLUSH PROFILE THAT'S RAISING THE BAR IN WINDOW DESIGN

Logik Flush Sash is already transforming homes with its unique combination of sleek style, proven energy-efficiency, low maintenance and 10-year guarantee for complete peace of mind.



ASH WHITE WHITE INSIDE ASH INSIDE



Now, there's a third style to choose from THE FLUSH SASH FRAME

ike the name suggests,



Our grey substrate option is a real 'game changer'

Unlike most coloured frames which have a foil coating on top of the white uPVC, our grey substrate frames are the same colour all the way through. So even with the window open, there's no trace of white.

A great way to get the on trend all-grey aluminium look without paying the premium price of aluminium itself.

Stunning Woodgrain

 \rightarrow Logik S Flush Sash frames are available in a wide range of woodgrain colour finishes. In fact, they're so realistic, it's hard to tell from the kerbside that they're not actual wood frames.









uPVC Timeless Flush Windows

PREMIUM FLUSH SASH TIMBER ALTERNATIVE

The sash sits flush with the external frame to replicate the appearance of traditional timber windows. Modern technology delivers all the security and thermal efficiency benefits, and the appearance is further enhanced by durable, maintenance free finishes in either smooth or authentic wood grain effects.

Choose traditional looking hardware or modern styles depending on the look you want to create in your home.

AUTHENTIC STYLE

The newly unveiled Timeless Flush Sash window is reminiscent of early 19th Century timber windows and is ideal for heritage homes, particularly in conservation areas. where authentic looks are all important.

- Sleek slimline frames
- Traditional Ironmongery options
- Dummy peg stay option
- Exquisite Georgian bar option
- Night vent facility
- High security handles and locks for your peace of mind
- Sealed unit for increased energy efficiency
- ✓ Double or 28mm triple glazing available
- Low maintenance uPVC frames
- Available in a wide range of hand-picked woodgrain finishes

See page 21 for colour options







TIMELESS outstanding thermal efficiency

Super Efficient

Compared with aluminium or wood, uPVC windows are low maintenance, have better insulation values and are able to reduce energy and heating costs.

Superior Acoustic Performance Glazing options to maximise energy efficiency and/or

acoustic performance.

Č

Weather Resistance Timeless Flush Sash delivers outstanding weather resistance and performance.



A

A Rated

Timeless Flush Sash delivers energy efficient A rated frames.



Save on Energy Bills

Indicative U value achieved using a 28mm double glazed unit delivering high energy efficiency and big savings on energy bills.



Safe and Secure

For total peace of mind, our Timeless Flush Sash comes with multi-point locking as standard.

uPVC Timeless Flush Windows COLOUR COLLECTION

Heritage Colour Collection

Woodgrain outside, White Grain inside









WHITE GRAIN / WHITE GRAIN INSIDE

ANTHRACITE AGATE GREY / SMOOTH / WHITE WHITE GRAIN GRAIN INSIDE INSIDE

WHITE GRAIN INSIDE

ANTHRACITE GREY IRISH OAK / GRAINED / WHITE WHITE GRAIN INSIDE GRAIN INSIDE

BLACK / CREAM / WHITE GRAIN WHITE GRAIN INSIDE

INSIDE

BLACK /

WHITE SMOOTH



Standard Colours

Woodgrain outside, White Smooth inside

ANTHRACITE

SMOOTH / WHITE

SMOOTH INSIDE



INSIDE

SLATE GREY /

INSIDE

CREAM

WHITE SMOOTH

GOLDEN OAK /

WHITE SMOOTH



PEBBLE GREY /

WHITE SMOOTH

ANTHRACITE GREY

GRAINED

INSIDE



SILVER GREY / WHITE SMOOTH INSIDE



OTHER RAL COLOURS AVAILABLE **ON REQUEST** Due to possible variations in the printing process, please refer to physical colour swatches for an accurate representation of the above colours. GOLDEN OAK IRISH OAK ROSEWOOD AGATE GREY FULL SUITE OF TIMELESS TRIMS AVAILABLE

SPECTRAL GREY

AGATE GREY /

INSIDE

WHITE SMOOTH

ANTHRACITE SMOOTH

BLACK

CREAM

INSIDE

WHITE SMOOTH

Colour both sides



CHOOSE CLASSIC WELD OR OUR TIMBER STYLE JOINT

Unlike other flush systems, the Timeless Flush Sash is available in two jointing options, Classic Mitre Welded joint and the Timeless Timber Style joint.

Timber style joints are crafted using Timberweld technology delivering superb technical performance and beautiful aesthetics.

Classic Mitre Welded joints give a contemporary and modern twist to this heritage style.

The corners are precision welded so that the join is practically seamless.



5 CLASSIC & MODERN FINISHES





INSIDE INSIDE


SPECTRAL GREY /

WHITE SMOOTH









uPVC French, Entrance and Patio Doors



Our uPVC doors are available in the same colours as the windows. Choose the door style to suit your home and lifestyle, from French Doors for smaller openings or Patio Doors if you want to open up a room and bring the outdoors in.

Key Features

- ✓ High security multi-point locking
- Energy efficient design
- ✓ Triple glazing options**
- Choose from a wide range of styles and colour options

* Gold and chrome curved handles are available as marine grade ** Triple glazing on patio doors is 28mm


See page 21 for colour options.







uPVC Patio Doors



Т

his stunning new patio door design replicates the appearance of timber, but with no need for regular maintenance.

The design perfectly compliments both modern and traditional properties.

Choose from a stunning colour range to reflect your personal style and taste.


Market leading features make the Syncro door range the best choice for those seeking style and efficiency whilst also having great environmental credentials.

- More sustainable with frame composition made up of at least 40% PCW (post-consumer waste)
- Better thermal efficiency with U-values as low as 1.3 for double glazed units and 1.0 for triple glazed
- Maximum width of 3.5m (2 pane), 2.5m high, for better scalability
- Triple as well as double glazing compatible for even better insulation
- Grey substrate for the appearance of aluminium. (Unlike most coloured products which have a foiled colour on top of white, this product is grey throughout



Key Features

- Width of up to 3.5m available on 2 pane patio doors
- U-values as low as 1.0
- 0 Year guarantee for peace of mind
- Triple glazing compatible
- Choice of frame colours including
 grey substrate option







Syncro[®] Patio Door Colour Collection



Security you can rely on

The KlawLoc bi-directional window lock is engineered with safety in mind. This lock seamlessly combines innovation and reliability, with accreditations such as PAS24 and Secure By Design, it stands as a testament to its impenetrable design, ensuring your peace of mind. Tested rigorously to withstand 50,000 cycles, it promises a long-term solution to safeguard your home.

KlawLoc works with Kubu.

With real-time updates on your home's security status, this synergy of technology offers unparalleled control and insight, granting you the power to protect what matters most with ease and confidence.

In an era where security is paramount,

£5000

CASH BAC

ULTION LOCK GUARANTE



the bi-directional window lock stands as a beacon of trust and innovation. With a 10-year guarantee backing its reliability, it not only fortifies your windows but also your confidence in your home's safety. Seamlessly blending cutting-edge technology with tried-andtested durability, this lock doesn't just secure your home - it grants you peace of mind and control, ushering in a new era of smart, secure living.

Ask your Installer about the Klawloc upgrade option.







Sculptured Colour Collection

Woodgrain outside and smooth inside



Smooth both sides



Woodgrain both sides




If an intruder snaps Ultion and breaks into your home we'll pay you £5000.

uPVC WINDOW AND DOOR COLOUR COLLECTION

Chamfered Colour Collection

Woodgrain outside and smooth inside

OAK INS



Aluminium Lift and Slide Doors



SLIM, MULTI-TRACK ALUMINIUM LIFT AND SLIDE.

Slim aesthetics maximise the glass area

KEY FEATURES


- Part L compliant
- 80mm Interlock as standard with 52mm Slim Interlock available on Twin Track configurations
- Slim sightlines 106mm frame to sash up to 31% slimmer than market competitors
- Stepped and Contemporary sash options
- · High security interlocks to stop intruders, Rated to 4.5kn
- Dual and triple track options up to 6.5m x 2.5m




ULTION W


DESIGNER RANGE ALUMINIUM

R









Thermlock[®] technology delivers superb thermal efficiency

Aluminium Bifold Doors



THE NEW DESIGNER RANGE PRESTIGE BI-FOLD COMBINES STYLE, SECURITY, INNOVATION AND SUSTAINABILITY.

British designed and made to deliver on style and sustainability for the modern home. Thermalock® technology ensures greater thermal efficiency than other aluminium bi-folds.

Choose the stepped sash option and Georgian bars to replicate the traditional heritage looks found in old Critall or steel windows, but with all the benefits of a modern door system. A choice of hardware allows you to choose either colour matching, white, black, chrome, grey, satin or gold. Hinges and D handles can be white, black or grey. The Ultion 3 star cylinder gives you peace of mind and is backed up with a \pm 5k security guarantee.



See page 23 for colour options.



KEY FEATURES AND BENEFITS

- U-value as low as 1.0W/(m2k) with triple glazing, 1.4W/(m2k) with double glazing
- 10 year guarantee
- Made in Britain using Welsh sourced aluminium
- Designed to minimise environmental impact from waste through to energy use
- Up to 7 pane configurations
- Multi-point locking
- Anti-bump, anti-snap and drill cylinders
- High security interlocks
- Single and French door options
- Colour matching hardware options
- Consistent, slim 138mm sash to sash sightlines

- Georgian bar and stepped sash option for a heritage look
- Future proofed to meet new Part L Building Regulations

4 Fully Weatherproof Threshold Options



Aluminium Classic Heritage Doors



STEEL LOOK DOOR WITH STUNNING AESTHETICS

- Period inspired lock box design
- Advanced Thermlock technology for optimal insulation
- Single or French door options
- Part L compliant
- Thermally efficient with U Value of 1.4




SINGLE DOOR

DESIGN VERSATILITY

Available as either a single entrance door or a French door the Sheerline Classic Heritage Door is remarkably versatile, effortlessly adapting to various architectural styles, from traditional period homes to modern properties. The door's design flexibility, enhanced by dummy transom bars and a wide colour palette, ensures it complements and enriches the unique character of any home.





[THERM_OCK]

THERMLOCK[®] TECHNOLOGY

This multi-chamber design acts as a robust thermal break, synergising with high-performance glazing to achieve exemplary thermal efficiency. This ensures homeowners enjoy a warm, energy-efficient living space, shielded from the UK's often challenging weather.



PERIOD INSPIRED LOCKBOX DESIGN

A pocket feature to the interior and exterior of the lockbox provides a unique heritage look.

Handle illustrated is an upgrade option, ask your Installer for more details.

Presitge Windows and Doors

TRANSFORM YOUR HOME WITH OUR STYLISH ALUMINIUM WINDOWS AND DOORS

Choosing the right aluminium windows for your home is an important decision. An investment that makes a real difference to how warm and secure you feel, as well as improving the look of your property. That is why we have carefully designed the Prestige window and door system to combine stylish looks

with the latest technical innovation. Building on years of experience, we've incorporated many unique features to create an incredibly thermally efficient, secure system, with unparalleled aesthetic appeal, that's available in a wide range of colours.



Designed for discerning homeowners that aren't willing to compromise, the Prestige range is tailored for those who demand more for their homes.

Built around our innovative Thermavic® multichamber thermal break, we use a patented, strong and durable construction method, enabling us to hand tune each corner, ensuring every single window and door is finished to the highest standards.



Each Prestige installation is individually tailored to the exact requirements of your property. A range of different outer frame sizes accommodate different plaster lines and window reveals - ensuring a perfect, neat finish.

Our versatile 72 - 80mm deep system is available in casement, French and fixed windows and has been designed to be sympathetic to the modern trend for light, airy interiors. Using slim sashes allows more light to flood into your home, helping create that important sense of space and tranquillity.



EXCEPTIONAL THERMAL PERFORMANCE COMBINED WITH REFINED LOOKS

Prestige combines aluminium's clean lines with exceptional thermal performance can acheive U values as low as 0.9 W/(m2k).

Our innovative Thermavic® multi-chamber thermal design, hidden away inside each window and door, helps keep you and your property well insulated against the worst of the UK weather. This closed-cell, insulating chamber acts as a thermal break and works in conjunction with high performance glazing to create class leading thermal performance, far superior to traditional polyamide thermal breaks. Sheerline's cills also feature this same technology coupled with innovative in-built weather sealing keeping draughts and rain safely outside.



Traditional Colours



Silver Metallic Bronze Metallic

Black Metallic Turquoise



Brown 8017 Matt

Aluminium Lantern Roofs



SUSTAINABLE, STYLISH AND SECURE ROOF LANTERN



Fully thermally broken flush roof vents put this lantern ahead of the competition.

Designer Range Roof Lantern is a warmer, slimmer and much more secure roof lantern.

Thermalock® multi-chamber thermal technology helps keep heating bills low, while deep internal bars create a strong structure for spans up to 3.2m x 6m without tie bars.

Ultra-low line aesthetics give a stylish architectural appearance, enhanced with hard wearing powder-coated aluminium inside and out.

DESIGNER RANGE ALUMINIUM

KEY FEATURES AND BENEFITS


- Thermalock[®] multi-chamber technology for thermal efficiency
- Ultra strong structure spans up to 3.2 x 6m without tie bars
- Ultra low line aesthetics for architectural styling
- Hardwearing powder coating inside and out
- Designed for security
- High security anti-tamper screws, anti-tamper glazing, security tape and glass lock
- Secure ridge end
- Laminate glass upgrade option
- U-value of 1.0W/(m2K) with 28mm glazing

- Maximum size of 2.4m x 6m at 25 degree pitch
- Weather rated for the whole of the UK
- Made with Welsh mined aluminium
- Designed to minimise waste
- Integrated LED lighting channel

Lantern Colours



Option of choosing a different colour inside.



GAJLERY⁴⁴

COMPOSITE DOORS

Introducing the Gallery44 composite door collection



allery 44 composite doors were designed with security and thermal efficiency in mind.

There is a style option to suit every home, from the wood grain effect Traditional or Contemporary doors, through to the smooth aluminium-look Urban range.

A wide choice of glazing styles allow you to further enhance your door and top light and sidelights are available for larger door openings.





Carnoustie (Agate Grey) Majestic Glazing Troon (Victory Blue) Sycamore Glazing

Key Features

- Grained or smooth finish
- Multi-point locks
- Insulated core for optimum thermal performance
- Hard wearing GRP coating
 requires almost no maintenance
- Secure robust design for peace of mind





Farmhouse Sunningdale (Nimbus) Cameo Glazing



Farmhouse Belfry (White) Bullion Glazing



Our Composite Door Collection is a complete range of thermally efficient composite doors manufactured to the highest quality standards. Choose from Traditional or Contemporary Styles to best suit your home.

We can also offer toplights and sidelights to accompany your door when required in either a matching composite side panel or glass options.

Kubu

For disabled access we offer a Building Regulations Part M compliant aluminium threshold.



How many times have you thought ... Have I locked my door?

We've all been there! With Kubu you'll never have to worry if your door is unlocked again.

Kubu uses smart and simple technology to monitor your lock in real time. You'll be able to check the status of your door no matter where you are, at any time of the day, right from the Kubu app on your phone.

ALL OUR DOORS ARE EQUIPPED FOR KUBU SMART – SENSOR TECHNOLOGY. Simply visit www.kubu-home.com once your door is fitted, and you will never have to worry about whether you remembered to lock your door again.

With Kubu say goodbye to uncertainty and hello to peace-of-mind.


Kubu smart locks are only available on doors with lever/lever or lever/pad handles.

COMPOSITE DOOR COLOUR COLLECTION

STANDARD COLOUR COLLECTION



PREMIUM COLOUR COLLECTION



34







Anthracite Grey

uPVC Sky Pods



We call it Skypod.

you want for your home.

double-glazed glass.

When it comes to design, Skypod is a breath of fresh

air. Without any crestings or finials on the roof, you get

clean lines and lots of natural light. It also increases the height of your room too. There's plenty of ways you can

customise your ceiling windows to fit the look and feel

You can choose between two bar or three bar gable pitched styles, plus a range of external frame colours.

You can also choose clear, blue, bronze or neutral



magine creating a stylish new living space that's flooded with natural light.

Imagine an inspiring contemporary design feature that will not only enhance your lifestyle but add value to your home too. Some would call it the 'wow' factor.

SKYPOD Colour Collection





Why choose Skypod

- Designed for superior performance
- A choice of frame and glass colours
- Cheaper than aluminium alternatives
- 10-year guarantee
- U-values as low as 1.0
- Self-cleaning, temperature controlled glass included as standard
- 20° or 35° fixed pitch

A bright addition to your home





$R_{\ensuremath{\mathfrak{I}}_{\otimes}}$ The Timber Alternative

Residence 9 Timber Alternative windows are designed to suit properties from old to new and you can create them entirely to your own taste or to suit your property.

We offer a huge variety of colours, hardware options, and features such as Georgian bar and butt hinges, that will make your Residence 9 windows completely unique and add a touch of elegance to your home.

Timber style joints are crafted using Timberweld technology delivering superb technical performance and beautiful aesthetics



Residence 9 Features & Benefits

- Ideal for use in cottages, town houses and period properties
- Accommodates 28mm double or 44mm triple glazing
- Every window can be customised including style colour and hardware
- Mechanical joints for a truly authentic looking window
- Traditional range of colours and wood effect finishes

Residence 7 Features & Benefits

- A range of Monkey Tail or Pear Drop handles and stays
- Maintenance-free, no painting, sanding or staining required
- ✓ Flush Sash inside and out
- Personalised internal style, choose from one of our 3 styles of glazing bead options
- ✓ Butt Hinge option available as extra
- Traditional range of colours and wood effect finishes

Rz Elegant Flush Sash

Elegantly flush sash exterior and interior gives the R7 its chic modern appearance and versatility to be used for both contemporary new builds and traditional British homes alike. All glass sightlines are perfectly equal providing symmetry for a timeless kerbside appeal.









Window **Energy Ratings**

All our windows and doors are designed to maximise energy efficiency and many different components contribute to this, from the way the frames are constructed with thermal chambers to trap heat to using the most efficient seals and gaskets to minimise heat loss. Most of our products can also be triple glazed.

Replacing old single glazed windows, or even older double glazed windows which may not have benefited from thermal chambers in the outer frame or spacer bars to maximise heat retention between the glass panes, can save money on your energy bills.

Understanding U Values and Window Energy Ratings

There are 2 ways in which energy efficiency is measured on windows and doors: U Values and Window Energy Ratings.

U Values measure how much heat can transfer \rightarrow through the window in order to maintain the internal temperature. This means not letting too much heat in the summer, and not letting much heat out in the winter. The lower the U Value, the more thermally efficient the window is.

Window Energy Ratings are a measure of the \rightarrow efficiency of a window based on a formula calculating the positive and negative impacts of several factors:


Solar Gain Heat in through the window (positive)

Thermal Losses Heat out through the window (negative)


Air Losses Heat out through the window (negative)

Look for higher ratings such as A or A+.

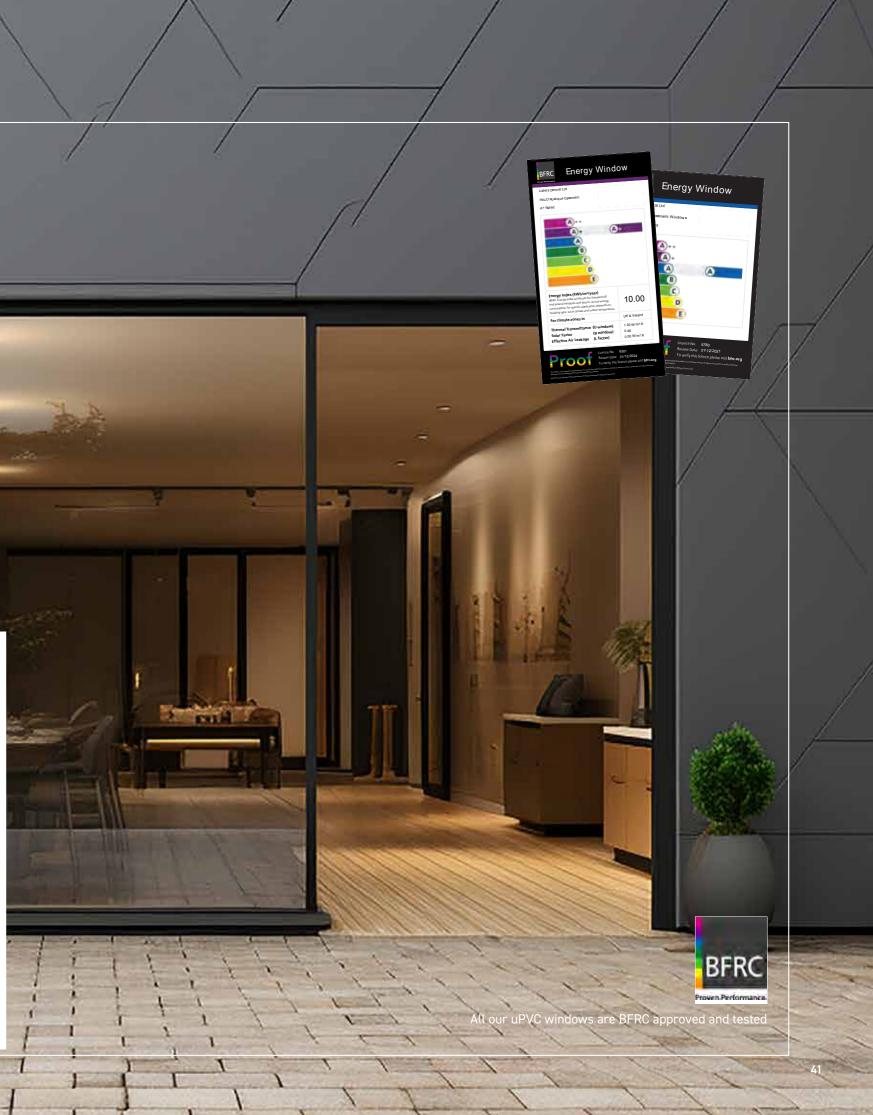
Our Chamfered, Sculptured and Logik S windows achieve A+ as standard.



Heat loss from a single glazed window



Double glazed window loses much less heat





OUR COMMITMENT TO **SUSTAINABILITY**

UPVC

Ц S

End-of-life windows are collected



uPVC is shredded, granulated and micronized, then compressed under great pressure to produce new white pellets

STEP







Pristine new windows are manufactured

STEF

42

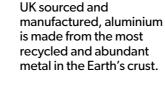
New quality, thermally efficient windows are installed











Embracing innovation with sustainability, our aluminium is produced in an energy efficient extrusion plant using stateof-the-art SMS HYBREX press, achieving energy savings of up to 55% compared to traditional aluminium presses.

Designer Range, our aluminium supplier, recycle it's production waste back to the same Welsh aluminium foundry they source the majority of their aluminium logs from, supporting the UK's closed loop journey.






Our chosen manufacturer has secured both the ISO 14001 and the ISO 50001 accreditation. showcasing our commitment to sustainable manufacturing practices and ongoing environmental improvement efforts. This demonstrates our commitment to integrating environmental considerations into our operations and ensuring compliance with internationally recognised standards for quality management and environmental responsibility.

We not only make quality energy efficient windows and doors, creating warmer and more environmentally responsible homes, we are committed to reducing the impact this has on the environment.

GLASS



Step 1

Our glass is collected

Step 2

It's sorted using high-tech electronic machinery which removes any impurities

Step 3

Once it has been processed the glass is re-used in glass furnaces and transformed into new glass for our windows and doors

Energy Efficiency for Sustainability

Fitting A+ rated windows minimises your heat loss to reduce carbon emissions and ensures money spent on heating your home isn't wasted. Multi-chambered uPVC frames and argon gas filled double glazed units deliver the best possible thermal efficiency.

The Future is Worth it

Sustainability is the future and our recycling programme minimises the environmental impact of our products and ensures that we recycle everything we can. As part of our sustainability mission, we have formed closed loop partnerships with our suppliers to ensure our recycled goods have an audited trail all the way back to the point of recycling. Our old windows and doors become new products within weeks of being removed from homes creating a brighter future for us all.

Re-usable and recyclable for hundreds of years

Research has shown that 95% of 'post-consumer' or end-of-life uPVC windows can be recycled. The official product life for a uPVC window or door is up to 35 years (BRE) and they can be recycled up to 10 times meaning 350 years of re-use with minimal impact on the environment. Not only because they help reduce CO2 emissions, but uPVC is also a fully recyclable material and each year, tens of thousands of tonnes of uPVC is recycled, minimising the impact on landfill waste sites. In addition, the Flat Glass Sector's European recycling operations save almost 300,000 metric tonnes of raw materials per year, thereby avoiding 70,000 metric tonnes of CO2 emissions.

04/24. V05 The content of this document, photographic reproduction and technical details remain the sole property of GJB Window Systems, all rights reserved. It cannot be reproduced, in whole or in part, without explicit permission. All images are for illustration purposes only. We reserve the right to change components or products. Printed colours may vary from actual colours. Terms and conditions of sale apply, a copy of which is available on request. Created by Karma Design www.karmadesignuk.com